


## 3 & 6 Game Bob Fulton Membership Ticket Redemption Instructions

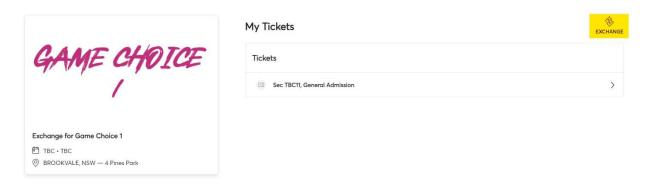
1. Log into your Sea Eagles Account Manager and click on 'My Events'.



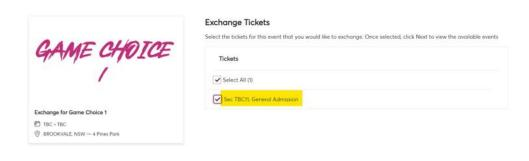
2. Click 'View Event Details' for your Game Choice 1 (Your first game choice).



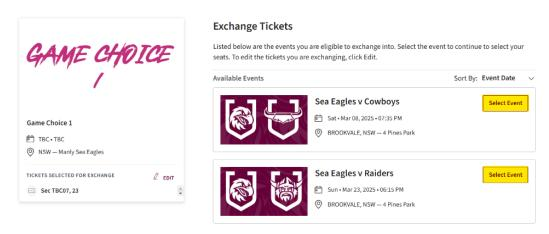
3. Select the 'Exchange' icon on the right-hand side'.



4. On the next page, select each ticket/s that you would like to redeem. Once selected, click 'Continue' to view the available games.



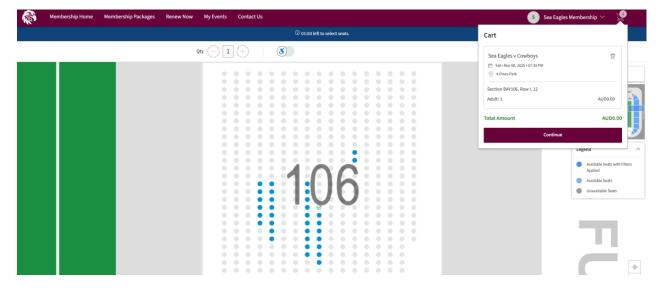
5. Select the game you wish to attend to continue.



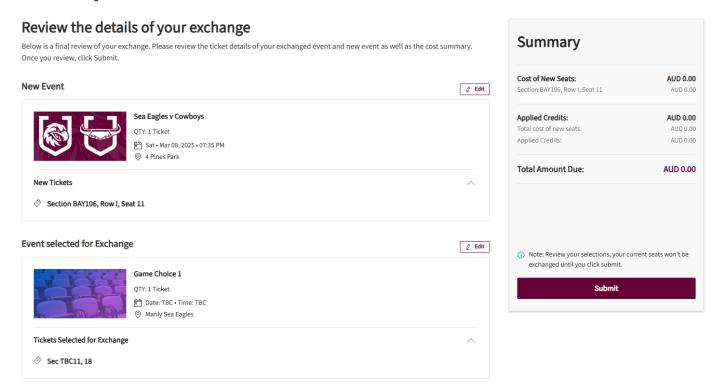
6. When the seat map appears, select any seating section highlighted blue.



7. Select your preferred seat(s) from available inventory and then "Add to Cart". Once in card press the Continue button



8. Review your selection and click 'Submit'.



- 9. Accept the T&C's under 'Order Summary' and click 'Place Order'.
- 10. You have successfully redeemed your ticket/s. To view your ticket/s, click 'Go back to My Events' in the middle of the screen.